Support for Same-Sex Marriage: Trends and Patterns Gregory B. Lewis Andrew Young School of Policy Studies Georgia State University

Overview

- Public opinion on homosexuality and LGBT rights was pretty negative 25 years ago.
- Public acceptance of homosexuality and support for LGBT rights have increased substantially on all fronts.
- Support for same-sex marriage has increased among all sub-groups.
- Cohort effects are very strong on same-sex marriage, among virtually all sub-groups

In 1990, Americans thought Gay sex was wrong

What about sexual relations between two adults of the same sex-do you think it is always wrong, almost always wrong, wrong only sometimes, or not wrong at all?

Always wrong
Almost always wrong
Wrong only sometimes
Not wrong at all
12

Source: General Social Survey 1987, Feb, 1987

In 1990, Americans thought Gay sex was *morally* wrong

Do you think homosexual relations between adults are morally wrong, or that they are O.K., or don't you care much either way?

Morally wrong 55%O.K. 9Don't care much either way 33

▶ Source: CBS News/New York Times Poll, Feb, 1993

In 1990, Americans thought Gay sex should be illegal

Do you think homosexual relations between consenting adults should or should not be legal?

➤ Should be legal 36%
➤ Should not be legal 54

► Source: Gallup Poll, Aug, 1991

In 1990, same-sex marriage was unthinkable.

► (Do you agree or disagree?)... Homosexual couples should have the right to marry one another

▶ Strongly agree
≯ Agree
▶ Neither agree nor disagree
↓ Disagree
↓ Strongly disagree
↓ 44

(Source: General Social Survey 1988, Feb, 1988)



Most people believed homosexuals should have equal job opportunities

As you know, there has been considerable discussion in the news lately regarding the rights of homosexual men and women. In general, do you think homosexuals should or should not have equal rights in terms of job opportunities?

➤ Yes, should 71%
➤ No, should not 18

➤ Source: Gallup Poll, Oct, 1989

But they shouldn't teach school

- Do you think homosexuals should or should not be hired for each of the following occupations... elementary-school teachers?
 - ➤ Should ➤ Should not

33%

60

Source: Gallup Poll (Al), Mar, 1987

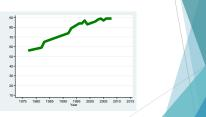
Unless it was college

(There are always some people whose ideas are considered dangerous by other people. And what about a man who admits that he is a homosexual?)... Should such a person be allowed to teach in a college or university, or not?

➤ Yes, allowed to teach 63%
➤ No, not allowed 32

▶ Source: General Social Survey 1990, Feb, 1990

The good news was upward trends: Homosexuals should have equal job opportunities.

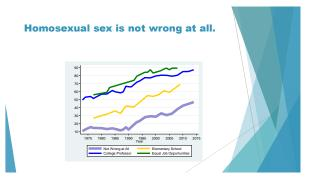


Admitted homosexuals should be able to teach college.




Should hire homosexuals as elementary school teachers







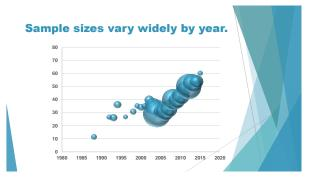


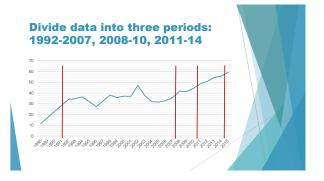


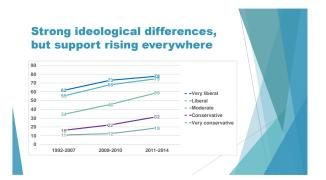


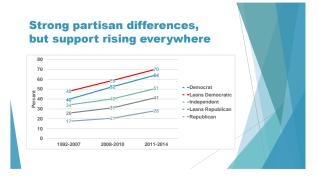
Data and Methods

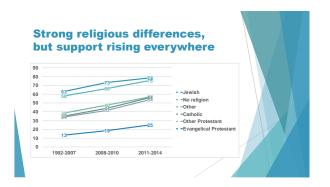
- ▶ Individual-level data from the Roper Center for Public Opinion Research
 - ▶208,000 respondents
 - ▶155 surveys
 - ▶1992 to 2014
- Many firms: Gallup, Pew Research Center, CBS News/New York Times, ABC News, NBC News, Time, Yankelovich, National Opinion Research Center, etc.

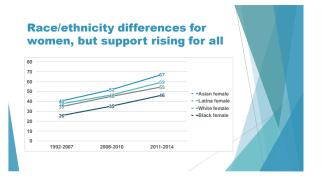


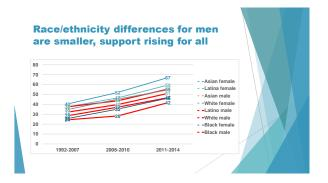


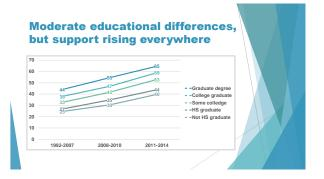








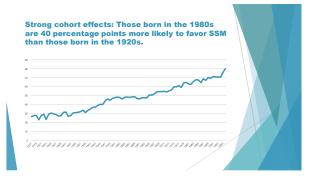


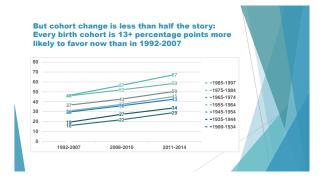


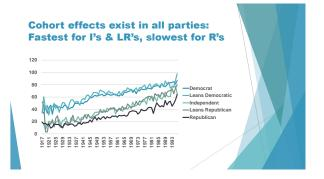


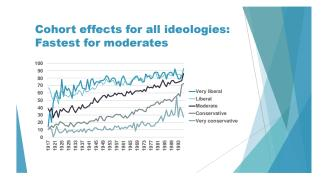


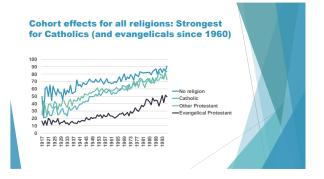


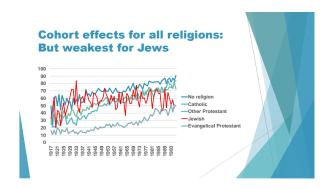


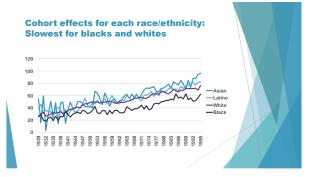












Conclusion

- ▶ Rises of 25 to 40 percentage points on all LGBT-related questions.
- ▶ Every group supports SSM more now than a decade ago.
- ► Every group shows strong age effects, with no sign of slowing.